

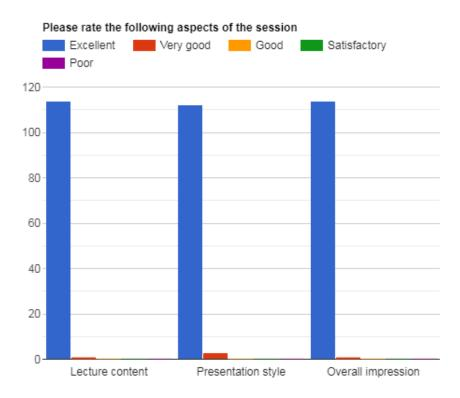
Summary Feedback

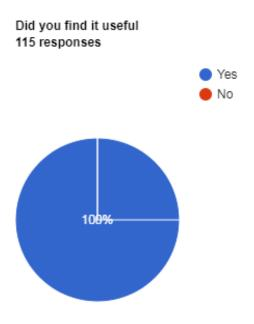
ST1 – ST4 Teaching Programme 2023

DKT FRCR 2B Practice Viva (Session 33) – (1) Special Mock Exam Rapid Reporting: Paediatric Cases Only (3 Packets) (2) Mock Exam Viva: 2 Candidates (14th September 2023) Delivered By: (Nadir khan & Eiman Ibrahim Elakkary)

Summary Points:

- ST1-ST4 teaching programme 2023 FRCR 2B Practice Viva Session 33: 2.5 hours teaching time
- Total Attendees: 355 from 36 Countries (Algeria, Australia, Bahrain, Canada, China, Dominica, Egypt, Falkland Island, Hong Kong, India, Indonesia, Iran, Iraq, Jordan, Kenya, Kuwait, Malaysia, Mauritius, Myanmar, Nepal, Nigeria, Oman, Pakistan, Qatar, Saudi Arabia, South Africa, Sri Lanka, Sudan, Syria, Türkiye, UAE, UK, USA, Yemen, Zambia, Zimbabwe).
- Total feedback received from 115 participants





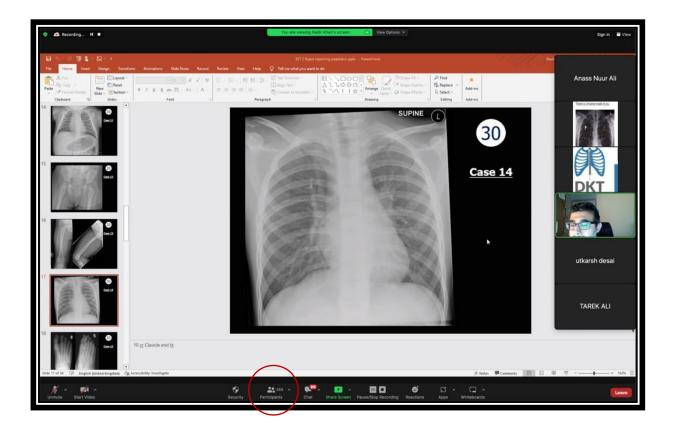
Testimonials

- Simply brilliant session, can't thank enough! So useful to have a blended mock rapids and mock viva session. All for free and delivered online so we can attend from comfort of our homes around the globe. So many people would be charging hundreds of pounds for courses like these. The calibre and quality of DKT teaching is unmatched and it's all for free, we are very lucky indeed (UK).
- Really high quality and excellently delivered teaching session by DKT once again. Dr Nadir has compiled a fantastic set of paediatric practice rapids packets. The timing and organisation was good. The pace was perfect. The mock exam setup reflected the real exam well. The cases were a mix of normal and abnormal. The explanations after each case were brilliant. Dr Nadir answered all pertinent questions from attendees throughout. He cleared up many of my misconceptions. He was very humble and even corrected himself about one case. Simply marvellous teacher with a clear passion for paeds, please show us the rest of your rapids compilation in future sessions before the next exam sitting. Dr Eiman had prepared wonderful practice viva cases. They encompassed a whole range of body systems, pathologies, and modalities, which was very reflective of the real 2B viva. She is so patient and kind as an examiner, very encouraging. Her feedback was superb, she pointed out all the main findings in each case and explained what needs to be included in a model answer. The diagnosis of each case was clear and she left no ambiguity. A brilliant teacher as always and an asset to DKT. Nice to see her present a session again and please return for many more, respected Dr Eiman (UK).
- Please can we have another session dedicated to paediatrics. I want to see all of Dr Nadir's very useful practice rapids packets. No online resource is doing paeds only packets, so it was so useful

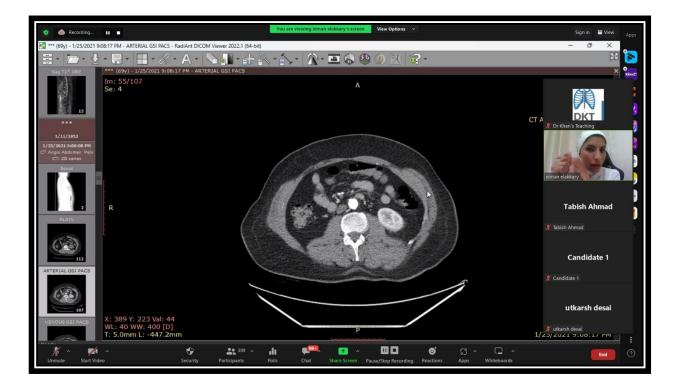
and high yield to see mix of all paediatric cases. Please arrange more paeds only sessions as it's a tricky topic and traditionally not well taught/very variable in UK training programme (UK).

- Paeds is real tough and it was an extremely good exercise to go through the paeds RR films many of my concepts were cleared tonight (Pakistan).
- Great cases and explanation from Dr Khan (UK).
- Nice cases and discussions (Saudi Arabia).
- Useful X-rays (India).
- Good cases (UK).
- Very good for exams (UK).
- Interactive (Canada).
- Nice cases (UK).
- Teaching material was the most useful (UAE).
- Paed rapid reporting was very essential (India).
- Collection of cases and tips was the most useful (Malaysia).
- Rapid reporting style was excellent (Pakistan)
- Good cases (Pakistan).
- Useful (Oman).
- Nice cases (Algeria).
- Valuable pediatric cases with which we always struggle (Sri Lanka).
- Great rapids cases (UK).
- Breif, consice, beneficial.
- Excellent simulation of real exam questions (UAE).
- Excellent Viva cases and rapid reporting of MSK (Pakistan).
- Good Rapids practice (Saudi Arabia).
- It was perfect for X-ray imaging in pediactric patients (Türkiye).
- Excellent rapid reporting peads cases (Oman).
- Great feedback on images (Pakistan).
- The rapids and teaching were the most useful (UK).
- Very informative and interesting cases and discussion (Egypt).
- All aspects are excellent (Pakistan).
- Excellent paeds rapid reporting session and viva session as well (UK).
- The viva mock exam was very useful (Qatar).
- Excellent paediatric rapids (UK).
- Very good cases and very good explanations (Sri Lanka).
- Useful session (Egypt).
- Good teaching cases (Pakistan).
- All of them are useful, but particularly how to make differential diagnosis (UK).
- The interesting cases (UK).
- All aspects both Dr Nadir and Dr Eiiman brought very nice cases (UAE).
- Very informative and good cases (Pakistan).
- Best ever session, really wonderful (Pakistan).
- Marvelous session (Iraq).
- Cases for the viva are enriching and informative. Great explanation by the presenter (UK).
- Very knowledgeable teachers (Kenya).

- Different cases with good discussion (Kuwait).
- Cases of Dr Eman were great and spotters were also excellent (Saudi Arabia).
- Viva case was briliant (Saudi Arabia).
- The most useful aspects were; edge of film errors on viva and checking X-ray for TB (Zimbabwe).
- The viva cases were really helpful with thorough explaination (UK).
- Different interesting cases. Paediatric X-ray rapid reporting was very valuable" (Egypt).
- Entire session was useful (Pakistan).
- Excellent pediatric cases and viva sessions. Thank you for the tips on what to look for (Kenya).
- Useful (Oman).
- Great cases (India).
- Happy with every aspect (UK).
- Very good and helpful (India).
- Great teaching (Pakistan).
- Good exam cases (India).
- Good lecture (Algeria).
- Fantastic session relevent for 2B (UK).
- Very informative (UAE).
- Excellent session (Pakistan).
- Excellent (Sri-Lanka).
- Excellent presentations (Sri-Lanka).
- Excellent cases (Saudi Arabia).
- Great lecture (Kuwait).
- Superb (Pakistan).
- Very helpful (Saudi Arabia).
- Excellent session with great cases presented (UK).
- Exellent presentations (Kenya).
- Perfect session (Kuwait).
- Very helpful session thank you so much (UK).
- Brilliant session (Egypt).
- Great! (Kenya).









======XX======XX=========